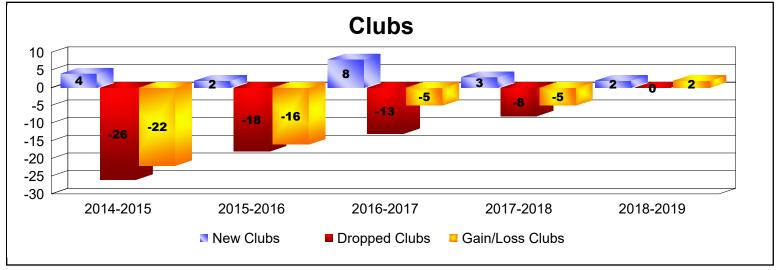
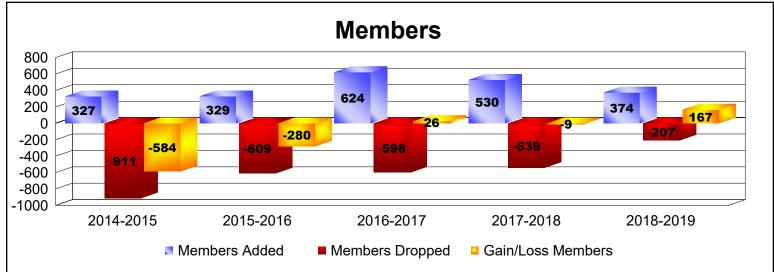
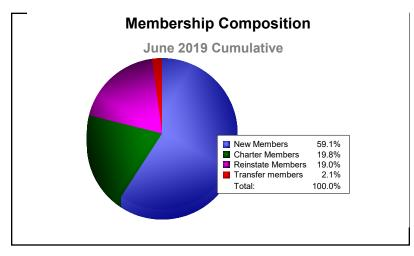
District 404 A2

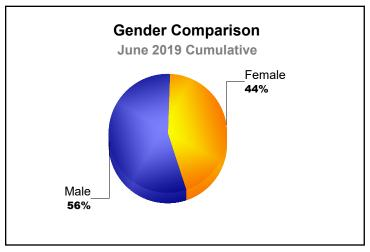
As of June 2019 Cumulative

Year	New Clubs	Dropped Clubs	Gain/ Loss Clubs	New Members	Charter Members	Reinstate Members	Transfer Members	Total Member Added	Total Members Dropped	Gain/ Loss Members
2014-2015	4	-26	-22	207	112	1	7	327	-911	-584
2015-2016	2	-18	-16	155	109	62	3	329	-609	-280
2016-2017	8	-13	-5	270	241	109	4	624	-598	26
2017-2018	3	-8	-5	225	171	132	2	530	-539	-9
2018-2019	2	0	2	221	74	71	8	374	-207	167
Average	4	-13	-9	216	141	75	5	437	-573	-136









MBR0065 Page 1 of 1 10/23/2019 1:29:20PM